ORKUSTOFNUN

Efni/Subject: Orkutölfræði á Íslandi / Energy statistics in Iceland
Titill/Title: Þróun olíusölu eftir geirum á Íslandi (2019) / Development of fuel sales by sector in Iceland (2019)
Lykilorð/Keyword: Olíusala, notkunarflokkar, bifreiðar, siglingar, flug, iðnaður, húshitun, sundlaugar, orkuvinnsla / Fuel, sales, sector, automobiles, vessels, aviation, industry, heating, swimming pools, energy production
Auðkenni/Identifier: OS-2020-T001-02
Útgáfudagur/Date: 24.3.2020
Síðast uppfært/Last edition 26.6.2020
Höfundur/Creator: Orkustofnun
Tímabil/Period: 01.01.1982-31.12.2019
Tilvísun: Orkustofnun (2020). *OS-2020-T001-02: Þróun olíusölu eftir geirum á Íslandi (2019).*
Citation: Orkustofnun (2020). *OS-2020-T001-02: Development of fuel sales by sector in Iceland (2019).*

Tafla 1: Þróun olíusölu eftir geirum á Íslandi 1982 - 2019

Ár	Bifreiðar	Sjósamgöngur			Flugsamgöngur			Fiskiskip			Byggingariðnaður	Annar iðnaður	Húshitun og sundlaugar	Orkuvinnsla	Annað	Samtals Innanlands*	Samtals Millilanda	Samtals
		Heild	Innanlands	Millilanda	Heild	Innanlands	Millilanda	Heild	Innlend	Erlend								
	Tonn	Tonn	Tonn	Tonn	Tonn	Tonn	Tonn	Tonn	Tonn	Tonn	Tonn	Tonn	Tonn	Tonn	Tonn	Tonn	Tonn	Tonn
1982	125.237	16.247	16.247	0	56.939	9.829	47.110	172.062	172.062	0	30.524	58.322	33.506	2.300	0	***448.027***	***47.110***	**495.137**
1983	122.793	16.967	15.967	1.000	52.721	8.318	44.403	177.887	177.887	0	33.974	56.657	26.981	2.827	0	***445.404***	***45.403***	**490.807**
1984	125.161	21.521	16.907	4.614	65.239	8.049	57.190	169.817	169.817	0	36.657	70.542	20.831	1.966	220	***450.150***	***61.804***	**511.954**
1985	130.303	23.623	18.444	5.179	75.783	9.120	66.663	151.871	151.871	0	33.980	68.403	19.662	700	59	***432.542***	***71.842***	**504.384**
1986	138.290	33.231	19.616	13.615	79.644	9.500	70.144	169.575	169.575	0	32.076	63.160	15.457	700	41	***448.415***	***83.759***	**532.174**
1987	151.889	35.735	19.977	15.758	92.271	10.590	81.681	184.504	184.504	0	33.782	62.179	14.038	1.000	43	***478.002***	***97.439***	**575.441**
1988	161.601	34.464	17.489	16.975	89.977	10.252	79.725	193.743	193.743	0	32.423	72.386	16.218	1.400	25	***505.537***	***96.700***	**602.237**
1989	162.175	51.214	19.146	32.068	92.344	10.466	81.878	197.725	197.725	0	34.215	61.913	17.207	1.000	84	***503.931***	***113.946***	**617.877**
1990	164.379	50.085	18.919	31.166	80.197	10.600	69.597	207.319	207.319	0	37.981	60.967	13.612	1.300	39	***515.116***	***100.763***	**615.879**
1991	170.073	29.165	17.314	11.851	80.495	10.160	70.335	214.159	214.159	0	36.240	39.534	12.745	1.400	44	***501.669***	***82.186***	**583.855**
1992	174.466	36.658	17.771	18.887	73.103	8.587	64.516	234.462	234.462	0	33.774	63.827	12.610	1.300	254	***547.051***	***83.403***	**630.454**
1993	173.427	49.854	19.176	30.678	70.326	8.337	61.989	244.006	244.006	0	36.464	68.529	11.759	1.000	460	***563.158***	***92.667***	**655.825**
1994	175.787	47.736	18.236	29.500	75.443	7.758	67.685	240.570	240.570	0	37.162	62.314	11.485	1.000	33	***554.345***	***97.185***	**651.530**
1995	172.463	12.851	11.798	1.053	84.360	9.537	74.823	288.958	244.572	44.386	46.736	62.286	11.614	1.091	510	***604.993***	***75.876***	**680.869**
1996	166.237	19.949	13.943	6.006	96.842	10.817	86.025	295.119	262.006	33.113	45.324	78.883	12.260	1.270	122	***623.975***	***92.031***	**716.006**
1997	175.904	20.531	8.462	12.069	102.687	10.133	92.554	290.861	255.940	34.921	54.612	87.540	8.260	689	8	***636.469***	***104.623***	**741.092**
1998	178.380	22.799	6.501	16.298	117.786	10.654	107.132	286.240	246.665	39.575	55.229	75.918	10.458	1.380	1.578	***626.338***	***123.430***	**749.768**
1999	186.373	17.992	5.694	12.298	125.325	10.198	115.127	280.606	241.252	39.354	60.536	78.657	10.270	1.050	1.382	***634.766***	***127.425***	**762.191**
2000	190.062	21.003	3.967	17.036	138.159	8.975	129.184	279.121	227.114	52.007	61.885	61.101	7.747	1.012	1.453	***615.323***	***146.220***	**761.543**
2001	192.042	25.144	6.493	18.651	118.505	7.891	110.614	230.281	201.962	28.319	60.538	69.422	6.511	897	6.301	***580.376***	***129.265***	**709.641**
2002	194.771	32.731	5.873	26.858	105.072	6.903	98.169	260.809	222.331	38.478	56.693	78.107	5.959	1.135	7.221	***617.471***	***125.027***	**742.498**
2003	219.540	16.800	10.720	6.080	112.495	6.991	105.504	250.540	211.251	39.289	51.951	71.738	5.947	631	2.304	***620.362***	***111.584***	**731.946**
2004	231.081	21.864	15.276	6.588	127.807	7.412	120.395	257.289	201.983	55.306	62.354	54.119	6.086	112	14.414	***648.143***	***126.983***	**775.126**
2005	240.230	7.634	7.080	554	141.857	8.262	133.595	232.556	197.976	34.580	67.781	42.024	5.616	21	9.079	***612.649***	***134.149***	**746.798**
2006	275.737	21.669	16.206	5.463	167.326	8.938	158.388	211.962	173.955	38.007	61.333	39.110	3.820	1.354	8.417	***626.877***	***163.851***	**790.728**
2007	285.906	23.198	19.397	3.801	169.083	7.007	162.076	241.358	179.406	61.952	61.655	37.780	3.250	5.607	2.147	***664.107***	***165.877***	**829.984**
2008	269.871	32.541	17.371	15.170	143.880	8.332	135.548	221.758	163.955	57.803	59.020	29.009	2.190	1.436	2.250	***611.237***	***150.718***	**761.955**
2009	270.426	12.585	9.979	2.606	115.702	6.920	108.782	239.409	189.359	50.050	40.667	27.596	1.926	760	1.520	***599.203***	***111.388***	**710.591**
2010	255.818	11.156	11.076	80	126.241	6.714	119.527	228.144	169.566	58.578	32.225	22.937	2.452	1.012	4.404	***564.782***	***119.607***	**684.389**
2011	251.885	21.641	5.853	15.788	140.118	6.438	133.680	206.341	158.597	47.744	27.655	21.476	2.099	683	2.180	***524.610***	***149.468***	**674.078**
2012	247.654	11.914	4.323	7.591	146.713	6.625	140.088	204.465	153.913	50.552	29.333	24.239	2.254	1.090	29	***520.012***	***147.679***	**667.691**
2013	254.390	29.788	4.961	24.827	164.347	6.229	158.118	193.127	150.991	42.136	28.248	22.603	1.585	1.215	234	***512.592***	***182.945***	**695.537**
2014	249.406	28.799	6.424	22.375	190.269	12.800	177.469	190.543	139.692	50.851	40.512	9.017	3.300	1.423	841	***514.266***	***199.844***	**714.110**
2015	272.849	55.138	8.335	46.803	220.244	6.491	213.753	195.059	143.754	51.305	33.083	18.925	1.431	1.185	29	***537.387***	***260.556***	**797.943**
2016	298.578	67.278	8.701	58.577	297.949	7.167	290.782	162.697	134.937	27.760	38.656	18.195	1.067	726	14	***535.801***	***349.359***	**885.160**
2017	315.645	77.049	9.896	67.153	370.959	7.287	363.672	166.362	126.510	39.852	39.476	8.884	2.294	729	46	***550.619***	***430.825***	**981.444**
2018	327.426	89.960	13.663	76.297	415.344	7.802	407.542	171.490	135.984	35.506	31.464	9.084	1.004	758	70	***562.761***	***483.839***	**1.046.600**
2019	320.752	81.225	16.703	64.522	312.117	8.809	303.308	162.476	126.391	36.084	17.419	13.129	951	1.581	581	***542.400***	***367.831***	**910.230**

*Olía seld til erlendra fiskiskipa telst til innlendrar olínotkunar

Table 1: Development of fuel sales by sector in Iceland 1982 - 2019

Year	Automobiles	Ocean Vessels			Aviation			Fishing Vessels			Construction	Other Industry	Space heating and swimming pools	Energy production	Other	Domestic*	International	Total
		Combined	Domestic	International	Combined	Domestic	International	Combined	Domestic	Foreign								
	Tons	Tons	Tons	Tons	Tons	Tons	Tons	Tons	Tons	Tons	Tons	Tons	Tons	Tons	Tons	Tons	Tons	Tons
1982	125.237	16.247	16.247	0	56.939	9.829	47.110	172.062	172.062	0	30.524	58.322	33.506	2.300	0	***448.027***	***47.110***	**495.137**
1983	122.793	16.967	15.967	1.000	52.721	8.318	44.403	177.887	177.887	0	33.974	56.657	26.981	2.827	0	***445.404***	***45.403***	**490.807**
1984	125.161	21.521	16.907	4.614	65.239	8.049	57.190	169.817	169.817	0	36.657	70.542	20.831	1.966	220	***450.150***	***61.804***	**511.954**
1985	130.303	23.623	18.444	5.179	75.783	9.120	66.663	151.871	151.871	0	33.980	68.403	19.662	700	59	***432.542***	***71.842***	**504.384**
1986	138.290	33.231	19.616	13.615	79.644	9.500	70.144	169.575	169.575	0	32.076	63.160	15.457	700	41	***448.415***	***83.759***	**532.174**
1987	151.889	35.735	19.977	15.758	92.271	10.590	81.681	184.504	184.504	0	33.782	62.179	14.038	1.000	43	***478.002***	***97.439***	**575.441**
1988	161.601	34.464	17.489	16.975	89.977	10.252	79.725	193.743	193.743	0	32.423	72.386	16.218	1.400	25	***505.537***	***96.700***	**602.237**
1989	162.175	51.214	19.146	32.068	92.344	10.466	81.878	197.725	197.725	0	34.215	61.913	17.207	1.000	84	***503.931***	***113.946***	**617.877**
1990	164.379	50.085	18.919	31.166	80.197	10.600	69.597	207.319	207.319	0	37.981	60.967	13.612	1.300	39	***515.116***	***100.763***	**615.879**
1991	170.073	29.165	17.314	11.851	80.495	10.160	70.335	214.159	214.159	0	36.240	39.534	12.745	1.400	44	***501.669***	***82.186***	**583.855**
1992	174.466	36.658	17.771	18.887	73.103	8.587	64.516	234.462	234.462	0	33.774	63.827	12.610	1.300	254	***547.051***	***83.403***	**630.454**
1993	173.427	49.854	19.176	30.678	70.326	8.337	61.989	244.006	244.006	0	36.464	68.529	11.759	1.000	460	***563.158***	***92.667***	**655.825**
1994	175.787	47.736	18.236	29.500	75.443	7.758	67.685	240.570	240.570	0	37.162	62.314	11.485	1.000	33	***554.345***	***97.185***	**651.530**
1995	172.463	12.851	11.798	1.053	84.360	9.537	74.823	288.958	244.572	44.386	46.736	62.286	11.614	1.091	510	***604.993***	***75.876***	**680.869**
1996	166.237	19.949	13.943	6.006	96.842	10.817	86.025	295.119	262.006	33.113	45.324	78.883	12.260	1.270	122	***623.975***	***92.031***	**716.006**
1997	175.904	20.531	8.462	12.069	102.687	10.133	92.554	290.861	255.940	34.921	54.612	87.540	8.260	689	8	***636.469***	***104.623***	**741.092**
1998	178.380	22.799	6.501	16.298	117.786	10.654	107.132	286.240	246.665	39.575	55.229	75.918	10.458	1.380	1.578	***626.338***	***123.430***	**749.768**
1999	186.373	17.992	5.694	12.298	125.325	10.198	115.127	280.606	241.252	39.354	60.536	78.657	10.270	1.050	1.382	***634.766***	***127.425***	**762.191**
2000	190.062	21.003	3.967	17.036	138.159	8.975	129.184	279.121	227.114	52.007	61.885	61.101	7.747	1.012	1.453	***615.323***	***146.220***	**761.543**
2001	192.042	25.144	6.493	18.651	118.505	7.891	110.614	230.281	201.962	28.319	60.538	69.422	6.511	897	6.301	***580.376***	***129.265***	**709.641**
2002	194.771	32.731	5.873	26.858	105.072	6.903	98.169	260.809	222.331	38.478	56.693	78.107	5.959	1.135	7.221	***617.471***	***125.027***	**742.498**
2003	219.540	16.800	10.720	6.080	112.495	6.991	105.504	250.540	211.251	39.289	51.951	71.738	5.947	631	2.304	***620.362***	***111.584***	**731.946**
2004	231.081	21.864	15.276	6.588	127.807	7.412	120.395	257.289	201.983	55.306	62.354	54.119	6.086	112	14.414	***648.143***	***126.983***	**775.126**
2005	240.230	7.634	7.080	554	141.857	8.262	133.595	232.556	197.976	34.580	67.781	42.024	5.616	21	9.079	***612.649***	***134.149***	**746.798**
2006	275.737	21.669	16.206	5.463	167.326	8.938	158.388	211.962	173.955	38.007	61.333	39.110	3.820	1.354	8.417	***626.877***	***163.851***	**790.728**
2007	285.906	23.198	19.397	3.801	169.083	7.007	162.076	241.358	179.406	61.952	61.655	37.780	3.250	5.607	2.147	***664.107***	***165.877***	**829.984**
2008	269.871	32.541	17.371	15.170	143.880	8.332	135.548	221.758	163.955	57.803	59.020	29.009	2.190	1.436	2.250	***611.237***	***150.718***	**761.955**
2009	270.426	12.585	9.979	2.606	115.702	6.920	108.782	239.409	189.359	50.050	40.667	27.596	1.926	760	1.520	***599.203***	***111.388***	**710.591**
2010	255.818	11.156	11.076	80	126.241	6.714	119.527	228.144	169.566	58.578	32.225	22.937	2.452	1.012	4.404	***564.782***	***119.607***	**684.389**
2011	251.885	21.641	5.853	15.788	140.118	6.438	133.680	206.341	158.597	47.744	27.655	21.476	2.099	683	2.180	***524.610***	***149.468***	**674.078**
2012	247.654	11.914	4.323	7.591	146.713	6.625	140.088	204.465	153.913	50.552	29.333	24.239	2.254	1.090	29	***520.012***	***147.679***	**667.691**
2013	254.390	29.788	4.961	24.827	164.347	6.229	158.118	193.127	150.991	42.136	28.248	22.603	1.585	1.215	234	***512.592***	***182.945***	**695.537**
2014	249.406	28.799	6.424	22.375	190.269	12.800	177.469	190.543	139.692	50.851	40.512	9.017	3.300	1.423	841	***514.266***	***199.844***	**714.110**
2015	272.849	55.138	8.335	46.803	220.244	6.491	213.753	195.059	143.754	51.305	33.083	18.925	1.431	1.185	29	***537.387***	***260.556***	**797.943**
2016	298.578	67.278	8.701	58.577	297.949	7.167	290.782	162.697	134.937	27.760	38.656	18.195	1.067	726	14	***535.801***	***349.359***	**885.160**
2017	315.645	77.049	9.896	67.153	370.959	7.287	363.672	166.362	126.510	39.852	39.476	8.884	2.294	729	46	***550.619***	***430.825***	**981.444**
2018	327.426	89.960	13.663	76.297	415.344	7.802	407.542	171.490	135.984	35.506	31.464	9.084	1.004	758	70	***562.761***	***483.839***	**1.046.600**
2019	320.752	81.225	16.703	64.522	312.117	8.809	303.308	162.476	126.391	36.084	17.419	13.129	951	1.581	581	***542.400***	***367.831***	**910.230**

*Fuel sold to foreign fishing vessels are reported as domestic fuel consumption

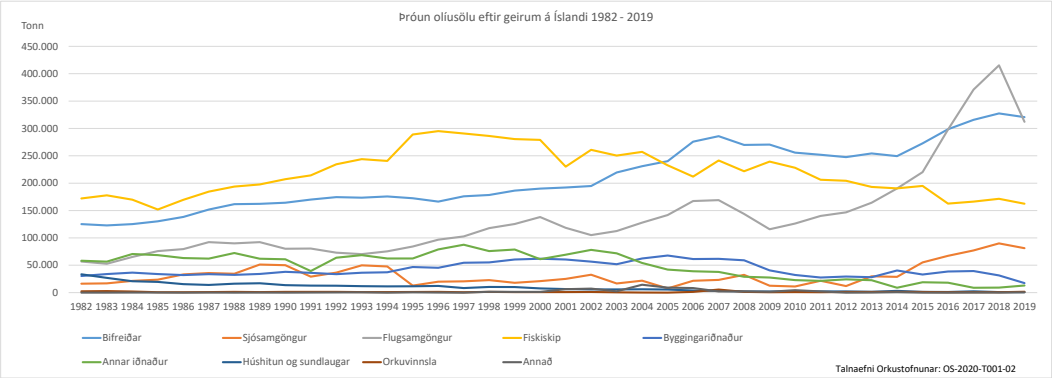
Þróun olíusölu eftir geirum á Íslandi 1982 - 2019
Tonn
450.000
400.000
350.000
300.000
250.000
200.000
150.000
100.000
50.000
0
1982 1983 1984 1985 1986 1987 1988 1989 1990 1991 1992 1993 1994 1995 1996 1997 1998 1999 2000 2001 2002 2003 2004 2005 2006 2007 2008 2009 2010 2011 2012 2013 2014 2015 2016 2017 2018 2019
Bifreiðar
Sjósamgöngur
Flugsamgöngur
Fiskiskip
Byggingariðnaður
Annar iðnaður
Húshitun og sundlaugar
Orkuvinnsla
Annað
Talnaefni Orkustofnunar: OS-2020-T001-02

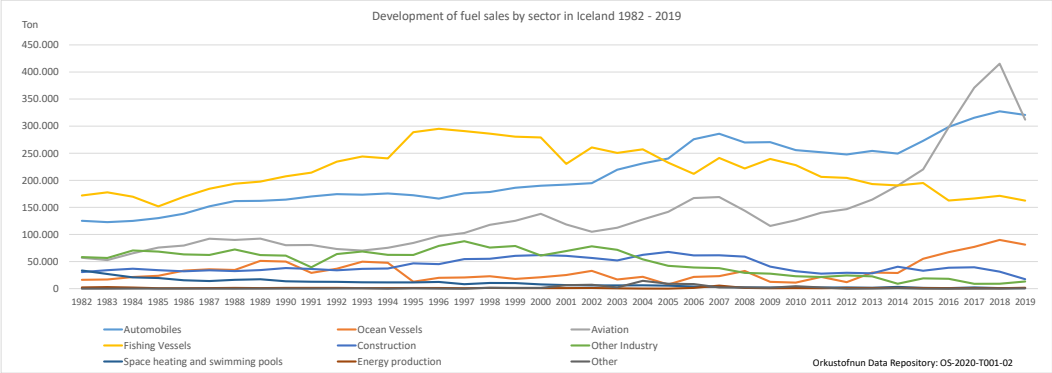
Development of fuel sales by sector in Iceland 1982 - 2019
Ton
450.000
400.000
350.000
300.000
250.000
200.000
150.000
100.000
50.000
0
1982 1983 1984 1985 1986 1987 1988 1989 1990 1991 1992 1993 1994 1995 1996 1997 1998 1999 2000 2001 2002 2003 2004 2005 2006 2007 2008 2009 2010 2011 2012 2013 2014 2015 2016 2017 2018 2019
Automobiles
Ocean Vessels
Aviation
Fishing Vessels
Construction
Other Industry
Space heating and swimming pools
Energy production
Other
Orkustofnun Data Repository: OS-2020-T001-02

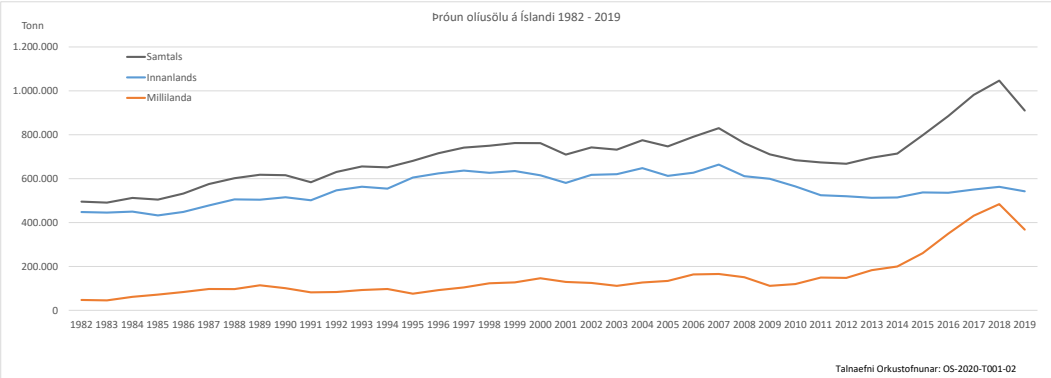
Þróun olíusölu á Íslandi 1982 - 2019
Tonn
1.200.000
1.000.000
800.000
600.000
400.000
200.000
0
Samtals
Innanlands
Millilanda
1982 1983 1984 1985 1986 1987 1988 1989 1990 1991 1992 1993 1994 1995 1996 1997 1998 1999 2000 2001 2002 2003 2004 2005 2006 2007 2008 2009 2010 2011 2012 2013 2014 2015 2016 2017 2018 2019
Talnaefni Orkustofnunar: OS-2020-T001-02

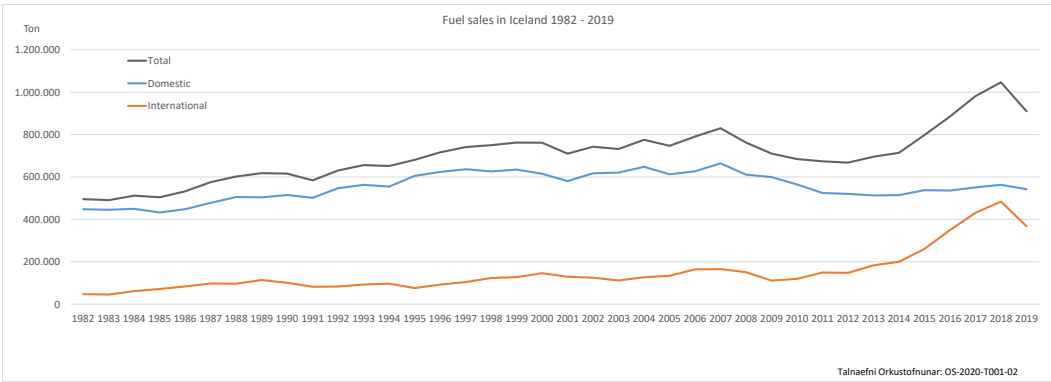
Fuel sales in Iceland 1982 - 2019
Ton
1.200.000
1.000.000
800.000
600.000
400.000
200.000
0
Total
Domestic
International
1982 1983 1984 1985 1986 1987 1988 1989 1990 1991 1992 1993 1994 1995 1996 1997 1998 1999 2000 2001 2002 2003 2004 2005 2006 2007 2008 2009 2010 2011 2012 2013 2014 2015 2016 2017 2018 2019
Talnaefni Orkustofnunar: OS-2020-T001-02